

Journal Citation Reports

Every journal has a story to tell

Shou Ray information Service 碩睿資訊 2021

Jamie

大綱

- 為何需要InCites JCR?!
- InCites JCR簡介
- 期刊瀏覽&篩選
- JCR指標&期刊全紀錄
- 單一期刊檢索
- 利用EndNote Online比對建議投稿期刊
- 利用各項指標的排序評估合適的投稿期刊



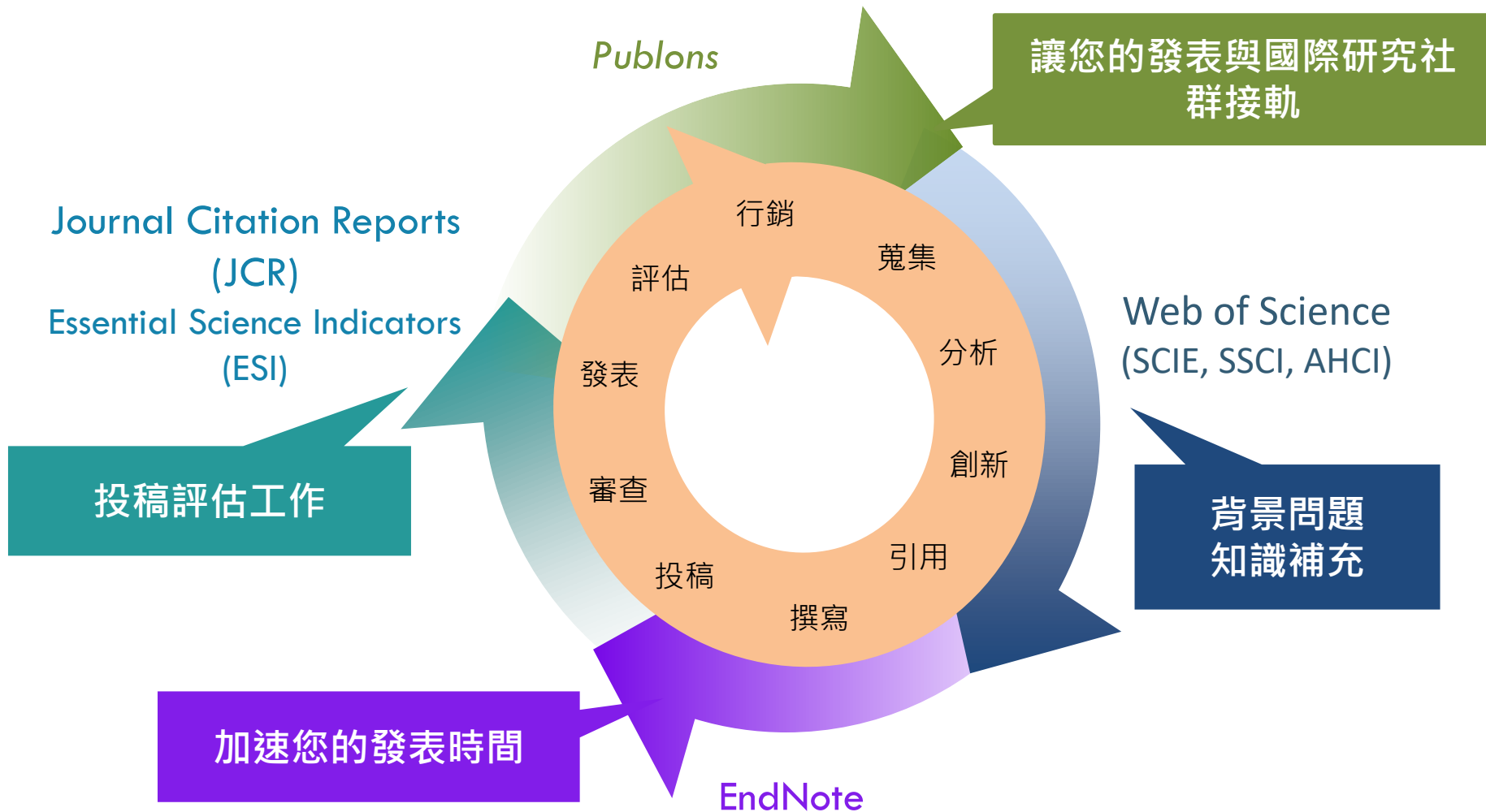
為何需要INCITES JCR?!

利用InCites JCR各指標可了解.....

- 某個學科領域中，哪些期刊在學科領域中**影響力最大**？
- 哪些期刊是**綜合性的期刊**？
- 哪些期刊是**被學者們經常利用和引用的**？
- 哪些期刊是**熱門期刊**？
- 指導研究人員有選擇的瀏覽學術期刊，並且**結合實際有選擇的投稿**。
- 為圖書館的**選刊工作**提供依據，並可以為每種期刊存放多久後即可歸檔，提供一個合適的時間參考。

INCITES JCR簡介

研究發表工具之利用



InCites & Web of Science Core Collection

WEB OF SCIENCE PLATFORM

Web of Science Core Collection

- **Science Citation Index Expanded**
- **Social Sciences Citation Index**
- Arts & Humanities Citation Index
- Conference Proceedings Citation Index
 - Science
 - Social Science & Humanities
- Book Citation Index
 - Science
 - Social Science & Humanities

INCITES PLATFORM


Journal Citation Reports

- Impact Factor uses data from most recent JCR data year + prior 2 years

Journal selection process

- Timeliness
- International editorial conventions
- Full-text English
- Peer review
- Editorial content
- International diversity
- Citation analysis

類比概念



From:wiki

多久出版一次?

收錄數量

分數可直接比較?



研究發表工具之利用

讓您的發表與
國際研究社群接軌

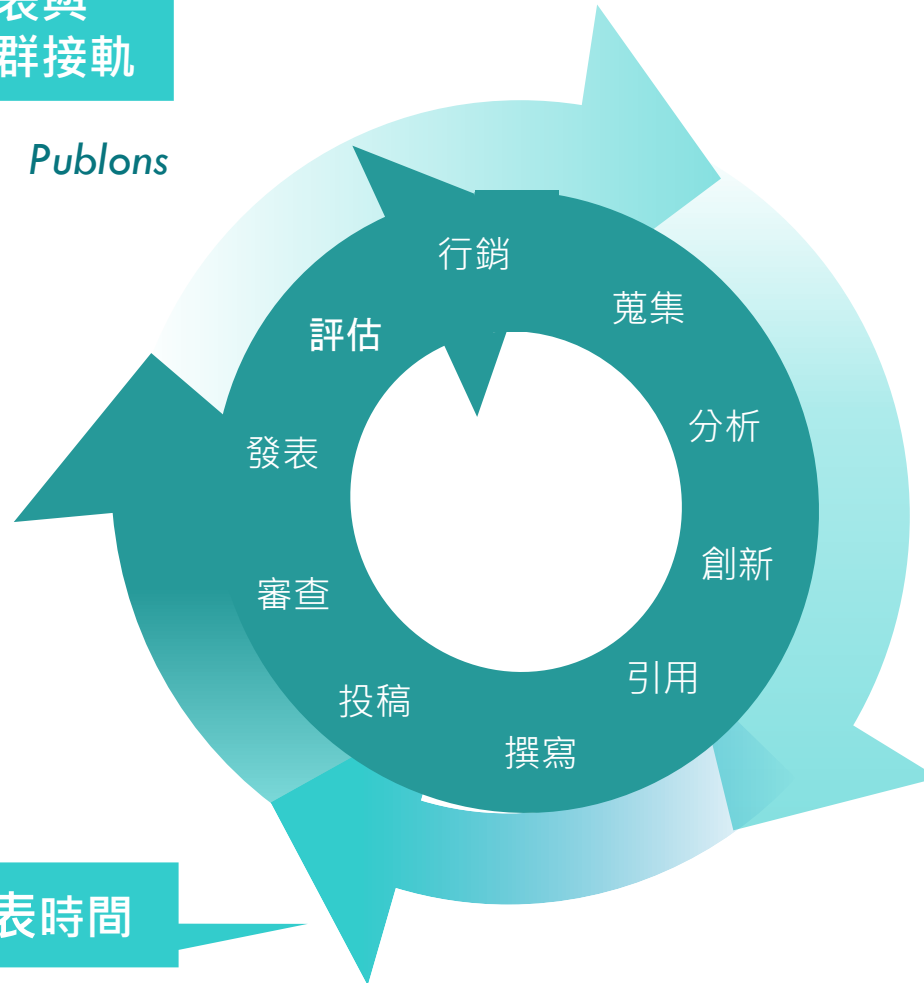
Publons

Journal Citation Reports
(JCR)
Essential Science Indicators
(ESI)

發表評估工作

EndNote

加速您的發表時間



背景問題
知識補充

Web of Science
(SCIE, SSCI, AHCI)



單一期刊檢索

InCites JCR單一期刊檢索

Welcome to Journal Citation Reports

Search a journal title or select an option to get started

可輸入期刊名稱、關鍵字、
期刊縮寫或ISSN進行查找
，並自動列出待選刊名

Enter a journal name

nature



**Browse by
Journal**

NATURE

NATURE MEDICINE

Nature Microbiology

Nature Human Behaviour

Nature Human Behaviour

Nature Ecology &
Evolution

Nature Chemical Biology

NATURE CELL BIOLOGY

Nature Reviews Urology



**Custom
Reports**

InCites JCR單一期刊檢索

NATURE

ISSN: 0028-0836
eISSN: 1476-4687
NATURE PUBLISHING GROUP
MACMILLAN BUILDING, 4 CRINAN ST, LONDON N1 9XW, ENGLAND
ENGLAND

[Go to Journal Table of Contents](#) [Go to Ulrich's](#) [Printable Version](#)

[Current Year](#) **2017** [All Years](#)

TITLES
ISO: Nature
JCR Abbrev: NATURE

LANGUAGES
English

CATEGORIES
MULTIDISCIPLINARY SCIENCES - SCIE

PUBLICATION FREQUENCY
51 issues/year

The data in the two graphs below and in the Journal Impact Factor calculation panels represent citation activity in 2018 to items published in the journal in the prior two years. They detail the components of the Journal Impact Factor. Use the "All Years" tab to access key metrics and additional data for the current year and all prior years for this journal.

Journal Impact Factor Trend 2018

[Printable Version](#)

43.070

2018 Journal Impact Factor



Citation distribution 2018

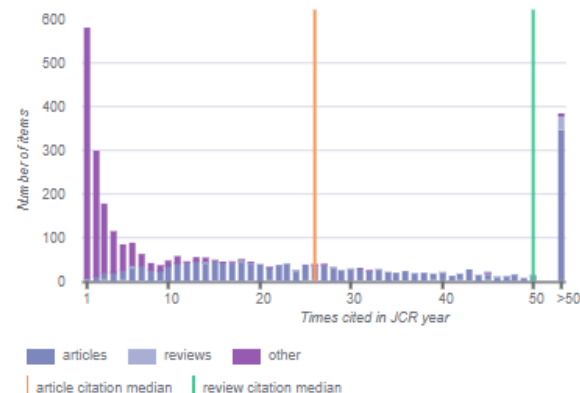
[Printable Version](#)

26

Article citation median

50

Review citation median



點選待選清單中的刊名
，進入當年全記錄頁面

NATURE

NATURE MEDICINE

Nature Microbiology

InCites JCR單一期刊檢索

如僅輸入期刊名稱部分關鍵字後按Enter鍵或放大鏡 🔍 檢索則會跳轉Master Search，列出有關聯之刊名及涵蓋年度。選取標題即可進入該刊相關紀錄。

Master Search

Search Journals <input type="text" value="Master Search"/> 🔍					
1 - 10 of 19					
Full Journal Title ^	JCR Abbreviated Title	ISSN	eISSN	Edition	JCR Coverage Years
NATURE REVIEWS CANCER	NAT REV CANCER	1474-175X	1474-1768	SCIE	2002, 2003, 2004, 2005, 2006, 2007, 2008, 2009, 2010, 2011, 2012, 2013, 2014, 2015, 2016, 2017
Nature Reviews Cardiology	NAT REV CARDIOL	1759-5002	1759-5010	SCIE	2009, 2010, 2011, 2012, 2013, 2014, 2015, 2016, 2017
Nature Reviews Chemistry	NAT REV CHEM	2397-3358	2397-3358	SCIE	2017
Nature Reviews Clinical Oncology	NAT REV CLIN ONCOL	1759-4774	1759-4782	SCIE	2009, 2010, 2011, 2012, 2013, 2014, 2015, 2016, 2017
Nature Reviews Disease Primers	NAT REV DIS PRIMERS	2056-676X	2056-676X	SCIE	2016, 2017
NATURE REVIEWS DRUG DISCOVERY	NAT REV DRUG DISCOV	1474-1776	1474-1784	SCIE	2002, 2003, 2004, 2005, 2006, 2007, 2008, 2009, 2010, 2011, 2012, 2013, 2014, 2015, 2016, 2017
Nature Reviews Endocrinology	NAT REV ENDOCRINOL	1759-5029	1759-5037	SCIE	2009, 2010, 2011, 2012, 2013, 2014, 2015, 2016, 2017
Nature Reviews Gastroenterology & Hepatology	NAT REV GASTRO HEPAT	1759-5045	1759-5053	SCIE	2009, 2010, 2011, 2012, 2013, 2014, 2015, 2016, 2017
NATURE REVIEWS GENETICS	NAT REV GENET	1471-0056	1471-0064	SCIE	2000, 2001, 2002, 2003, 2004, 2005, 2006, 2007, 2008, 2009, 2010, 2011, 2012, 2013, 2014, 2015, 2016, 2017
NATURE REVIEWS IMMUNOLOGY	NAT REV IMMUNOL	1474-1733	1474-1741	SCIE	2002, 2003, 2004, 2005, 2006, 2007, 2008, 2009, 2010, 2011, 2012, 2013, 2014, 2015, 2016, 2017

JCR指標&期刊全紀錄

Journal Profile - Current year

除了原有的期刊基本資料、Source Data等資訊外，2017年開始 JCR Data新增數值計算基礎之原始文獻資訊：

1. Journal Impact Factor Trend & Citation Distribution

2. Journal Impact Factor contributing items

3. Contributions by country/region & Organization

期刊基本資料

期刊影響因子趨勢與引文分佈圖

期刊影響因子計算之引用及被引文章 (可與Web of Science連結)

Key Indicators 當年度指標數據

Source Data 計算被引用的數據資料

近三年期刊作者之國家/地區與機構分佈概覽



期刊資訊與引用趨勢

期刊基本資料

[Home](#) > [Journal Profile](#)

NEW ENGLAND JOURNAL OF MEDICINE

ISSN: 0028-4793
eISSN: 1533-4406
MASSACHUSETTS MEDICAL SOC
WALTHAM WOODS CENTER, 860 WINTER ST, WALTHAM, MA 02451-1413
USA

TITLES
ISO: N. Engl. J. Med.
JCR Abbrev: NEW ENGL J MED

LANGUAGES
English

CATEGORIES
MEDICINE, GENERAL & INTERNAL - SCIE

PUBLICATION FREQUENCY
52 Issues/year

[Go to Journal Table of Contents](#) [Printable Version](#)

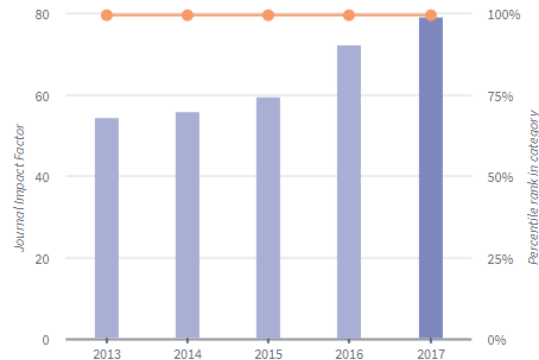
The data in the two graphs below and in the Journal Impact Factor calculation panels represent citation activity in 2017 to items published in the journal in the prior two years. They detail the components of the Journal Impact Factor. Use the "All Years" tab to access key metrics and additional data for the current year and all prior years for this journal.

Journal Impact Factor Trend 2017

[Printable Version](#)

79.260

2017 Journal Impact Factor



Citation distribution 2017

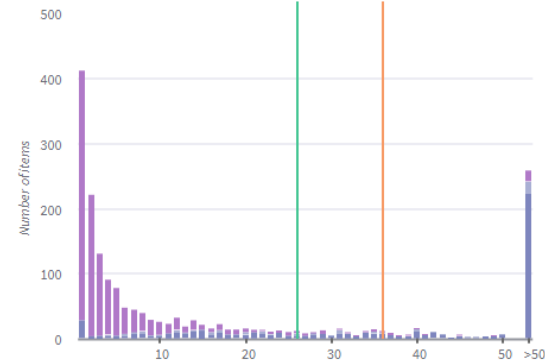
[Printable Version](#)

36

Article citation median

26

Review citation median



articles reviews other
article citation median review citation median

近五年Impact Factor趨勢圖

Citation Distribution : 提供影響因子的引用計量。顯示文章和評論的引用中位數展開圖表時，可看到Article、Review和Other非可引用項目（如letter）

期刊影響因子計算公式與 原始引用文獻

Journal Impact Factor Calculation

$$\text{2017 Journal Impact Factor} = \frac{53,104}{670} = 79.260$$

How is Journal Impact Factor Calculated?

$$\text{JIF} = \frac{\text{Citations in 2017 to items published in 2015 (32544) + 2016 (20560)}}{\text{Number of citable items in 2015 (342) + 2016 (328)}} = \frac{53,104}{670}$$

期刊影響因子
計算公式與數據

Journal Impact Factor contributing items

[Show all](#)

Citable items in 2016 and 2015 (670)

Citations in 2017 (53,104)

TITLE	CITATIONS COUNTED TOWARDS JIF
Nivolumab versus Docetaxel in Advanced Nonsquamous Non-Small-Cell Lung Cancer	872
By: Borghaei, H.; Holgado, E.; Barlesi, F.; Kohlhäufel, M.; Arrieta, O.; et al.	
Volume: 373 Page: 1627-1639 Accession number: WOS:000363317800008 Document Type:Article	
Combined Nivolumab and Ipilimumab or Monotherapy in Untreated Melanoma	864
By: Larkin, J.; Rutkowski, P.; Ferrucci, P. F.; Hill, A.; Wagstaff, J.; et al.	
Volume: 373 Page: 23-34 Accession number: WOS:000357218700005 Document Type:Article	
Nivolumab versus Docetaxel in Advanced Squamous-Cell Non-Small-Cell Lung Cancer	862
By: Brahmer, Julie; Holgado, Esther; Waterhouse, David; Ready, Neal; Gainor, Justin; et al.	
Volume: 373 Page: 123-135 Accession number: WOS:000357598600005 Document Type:Article	
Empagliflozin, Cardiovascular Outcomes, and Mortality in Type 2 Diabetes	706
By: Zinman, Bernard; Woerle, Hans J.; Broedl, Uli C.; Inzucchi, Silvio E.; Wanner, Christoph; et al.	
Volume: 373 Page: 2117-2128 Accession number: WOS:000365354800006 Document Type:Article	
Pembrolizumab versus Ipilimumab in Advanced Melanoma	624
By: Robert, Caroline; Lotem, Michal; Larkin, James; Lorigan, Paul; Neyns, Bart; et al.	
Volume: 372 Page: 2521-2532 Accession number: WOS:000356788200008 Document Type:Article	

期刊影響因子
計算之原始數
據引用文獻，
凡Web of
Science訂戶
皆可點選連結
至原始文獻。

JIF Contributing Items

Journal Impact Factor contributing items

[Show all](#)[Citable items in 2016 and 2015 \(670\)](#)[Citations in 2017 \(53,104\)](#)

TITLE	CITATIONS COUNTED TOWARDS JIF
Nivolumab versus Docetaxel in Advanced Nonsquamous Non-Small-Cell Lung Cancer	872
By: Borghaei, H.; Holgado, E.; Barlesi, F.; Kohlhaufl, M.; Arrieta, O.; et al.	
Volume: 373 Page: 1627-1639 Accession number: WOS:000363317800008 Document Type:Article	
Combined Nivolumab and Ipilimumab or Monotherapy in Untreated Melanoma	864
By: Larkin, J.; Rutkowski, P.; Ferrucci, P. F.; Hill, A.; Wagstaff, J.; et al.	
Volume: 373 Page: 23-34 Accession number: WOS:000357218700005 Document Type:Article	
Nivolumab versus Docetaxel in Advanced Squamous-Cell Non-Small-Cell Lung Cancer	862
By: Brahmer, Julie; Holgado, Esther; Waterhouse, David; Ready, Neal; et al.	
Volume: 373 Page: 123-135 Accession number: WOS:000357218700005 Document Type:Article	
Empagliflozin, Cardiovascular Outcomes, and Mortality in Type 2 Diabetes	
By: Zinman, Bernard; Woerle, Hans J.; Broedl, Uli C.; Inzucchi, Silvio E.; et al.	
Volume: 373 Page: 2117-2128 Accession number: WOS:000357218700005 Document Type:Article	
Pembrolizumab versus Ipilimumab in Advanced Melanoma	
By: Robert, Caroline; Lotem, Michal; Larkin, James; Lorigan, Paul; Neyns, et al.	
Volume: 372 Page: 2521-2532 Accession number: WOS:000357218700005 Document Type:Article	

JIF Contributing items :
顯示該期刊JIF計算基礎之Web of Science引用文獻與被引用文獻其前 7 個貢獻項目。

(1)被引用文獻：依照降冪排序被引用最多的總出版項目

(2)引用文獻：顯示影響排名的前十大期刊，以及各期刊的引文數量。

Journal Impact Factor contributing items

[Show all](#)[Citable items in 2016 and 2015 \(670\)](#)[Citations in 2017 \(53,104\)](#)

citations counted towards JIF citing title	
ONCOTARGET	885
PLOS ONE	641
SCIENTIFIC REPORTS	488
NEW ENGLAND JOURNAL OF MEDICINE	483
ANNALS OF ONCOLOGY	372

Key Indicators

Key Indicators 2017

IMPACT METRICS		INFLUENCE METRICS		SOURCE METRICS	
Total Cites	332,831 Graph	Eigenfactor Score	0.70188 Graph	Citable Items	326 Graph
Journal Impact Factor	79.260 Graph	Article Influence Score	29.439 Graph	% Articles in Citable Items	84.05 Graph
5 Year Impact Factor	67.513 Graph	Normalized Eigenfactor	81.98600 Graph	Average JIF Percentile	99.677 Graph
Immediacy Index	15.727 Graph			Cited Half-Life	8.5 Graph
Impact Factor Without Journal Self Cites	78.538 Graph			Citing Half-Life	4.8 Graph

Key Indicators :

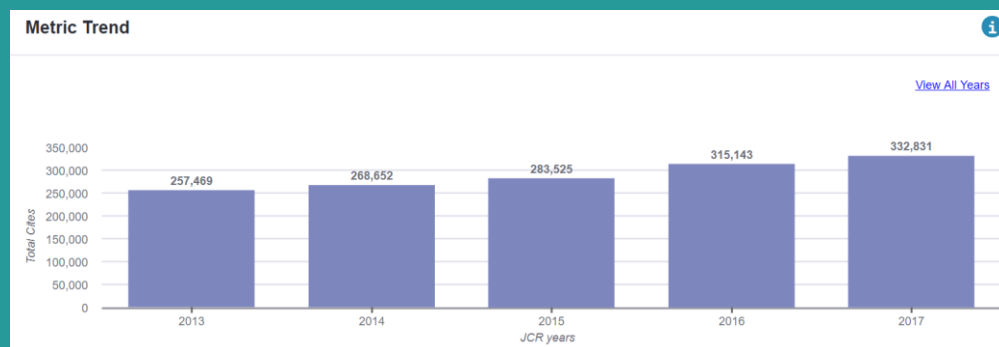
條列出三大分類指標。

(1)Impact Metrics：傳統影響指標

(2)Influence Metrics：特徵影響指標

(3)Source Metrics：數據來源指標

點選Graph可在下方顯示各年趨勢圖



Source Data計算被引用的數據資料

Source data

Click [here](#) to view Rank, Cited Journal Data, Citing Journal Data, Box Plot, and Journal Relationships

Journal source data 2017 ⁱ

	Articles	Reviews	Combined(C)	Other(O)	Percentage(C/(C+O))
Number in JCR Year 2017 (A)	274	52	326	1,168	21%
Number of References (B)	8,045	3,478	11,523	4,764	70%
Ratio (B/A)	29.4	66.9	35.3	4.1	

Key Indicators

Year	Total Cites Graph	Journal Impact Factor Graph	Impact Factor Without Self Cites Graph	5 Year Impact Factor Graph	Immediate Index Graph	Citable Items Graph	Cited Half-Life Graph	Citing Half-Life Graph	Eigenfactor Score Graph	Article Influence Score Graph	% Articles in Citable Items Graph	Normalized Eigenfactor Graph	Average JIF Percentile Graph
2017	332.8...	79.258	78.537	67.512	15.727	326	8.5	4.8	0.70...	29.423	84.05	81.8...	99.675
2016	315.1...	72.406	71.699	64.201	16.837	328	8.3	4.7	0.69...	27.775	85.98	80.3...	99.677
2015	283.5...	59.558	58.912	56.170	20.012	342	8.3	5.0	0.68...	25.710	87.43	77.7...	99.677
2014	268.6...	55.873	55.192	54.390	13.844	353	8.4	5.1	0.67...	24.284	86.69	75.7...	99.675
2013	257.4...	54.420	53.682	52.426	14.747	348	8.2	4.7	0.65...	22.412	89.37	72.5...	99.679
2012	245.6...	51.658	50.955	50.807	12.967	360	8.0	5.0	0.65...	21.642	88.89	Not A...	99.677
2011	232.0...	53.298	52.414	50.075	11.484	349	7.8	4.8	0.66...	21.304	88.83	Not A...	99.677
2010	227.6...	53.486	52.774	52.363	10.675	345	7.5	4.7	0.68...	21.349	89.86	Not A...	99.673
2009	216.7...	47.050	46.403	51.410	14.557	352	7.5	4.5	0.67...	19.868	90.91	Not A...	99.624
2008	205.7...	50.017	49.212	49.911	12.225	356	7.3	4.4	0.68...	18.763	88.76	Not A...	99.533
2007	186.4...	52.589	51.667	45.941	11.962	343	7.0	4.6	0.69...	17.864	90.38	Not A...	99.500
2006	177.5...	51.296	50.448	Not A...	12.743	303	6.9	4.7	Not A...	Not A...	85.81	Not A...	99.515
2005	167.8...	44.016	43.131	Not A...	13.422	308	6.9	4.5	Not A...	Not A...	84.74	Not A...	99.524
2004	159.4...	38.570	37.841	Not A...	10.478	316	6.9	4.6	Not A...	Not A...	81.65	Not A...	99.515
2003	152.7...	34.833	34.083	Not A...	11.719	366	7.1	4.9	Not A...	Not A...	83.88	Not A...	99.510
2002	143.1...	31.736	31.013	Not A...	8.138	378	7.2	4.9	Not A...	Not A...	88.10	Not A...	99.533

Source Data

Rank

Cited Journal Data

Citing Journal Data

Box Plot

Journal Relationships

Journal Source Data ⁱ

	Citable Items			Other (O)	Percentage (C/(C + O))
	Articles	Reviews	Combined (C)		
Number in JCR Year 2017...	274	52	326	1,168	21%
Number of References (B)	8,045	3,478	11,523	4,764	70%
Ratio (B/A)	29.4	66.9	35.3	4.1	

計算被引用的數據資料，點選連結可取得Rank, Cited Journal Data, Citing Journal Data, Box Plot, and Journal Relationships等資訊。

JIF計算引用文獻之地區/國家與機構分佈

These data summarize the characteristics of the journal's published content for the most recent three years, that is, 2017 and the two prior years, combined. This information is based on all listed authors and addresses. It is meant to be descriptive rather than comparative.

Contributions by country/region		Contributions by organizations	
country	count	organization	count
1. USA	2,920	1. HARVARD UNIVERSITY	751
2. England	489	2. VA BOSTON HEALTHCARE SYSTEM	414
3. Canada	376	3. MASSACHUSETTS GENERAL HOSPITAL	296
4. France	333	4. UNIVERSITY OF CALIFORNIA SYSTEM	276
5. GERMANY (FED REP GER)	317	5. UNIVERSITY OF LONDON	169
6. Netherlands	251	6. JOHNS HOPKINS UNIVERSITY	168
7. Italy	247	7. UNIVERSITY OF TEXAS SYSTEM	145
8. Australia	239	8. UNIVERSITY OF TORONTO	141

Contributions by country/Region and by Organizations :

計算期刊文獻之來源地區/國家與組織概況，有助於評估期刊的內容和價值，瞭解該期刊的內容來源，是否具有國際影響力或達到特定市場等概況資訊。

Journal Profile - All year

- 包含期刊卷期及出版資訊
- 包含期刊指標：
 - Total Cites
 - Journal Impact Factor
 - Impact Factor Without Journal Self Cites
 - 5-Year Impact Factor
 - Immediacy Index
 - Citable Items
 - Cited Half-Life
 - Citing Half-Life
 - Eigenfactor Score
 - Article Influence Score
 - % Articles in Citable Items
 - Normalized Eigenfactor

[Home](#)
[Journal Profile](#)

期刊相關資訊

NATURE
 ISSN: 0028-0836
 NATURE PUBLISHING GROUP
 MACMILLAN BUILDING, 4 CRINAN ST, LONDON N1 9XW, ENGLAND
ENGLAND

[Go to Journal Table of Contents](#) [Go to Ulrich's](#)

Titles
 ISO: Nature
 JCR Abbrev: NATURE

Categories
 MULTIDISCIPLINARY SCIENCES - SCIE

Languages
 ENGLISH

期刊各項指標

Year	Total Cites	Journal Impact Factor	Factor Without Journal Self Cites	5 Year Impact Factor	Immediacy Index	Citable Items	Cited Half-Life	Citing Half-Life	Eigenfactor Score	Article Influence Score	% Articles in Citable Items	Normalized Eigenfactor
2014	617,363	41.456	40.821	41.296	9.585	862	>10.0	5.6	1.50140	21.947	96.06	167.3...
2013	590,324	42.351	41.650	40.783	8.457	857	9.8	5.4	1.60305	22.184	96.73	176.6...
2012	554,745	38.597	37.956	38.159	9.243	869	9.6	5.2	1.56539	20.801	96.09	Not Av...
2011	526,505	36.280	35.707	36.235	9.690	841	9.4	5.1	1.65524	20.373	95.60	Not Av...
2010	511,248	36.104	35.527	35.248	8.792	862	9.1	5.2	1.73520	19.306	95.71	Not Av...
2009	483,039	34.480	33.855	32.906	8.209	866	8.9	5.1	1.74605	18.062	92.38	Not Av...
2008	443,967	31.434	30.864	31.210	8.194	899	8.5	4.9	1.76345	17.279	94.66	Not Av...
2007	417,228	28.751	28.263	30.616	7.385	841	8.0	4.8	1.83870	16.996	93.70	Not Av...
2006	390,690	26.681	26.060	Not Av...	6.789	962	7.8	4.6	Not Av...	Not Av...	94.07	Not Av...
2005	372,784	29.273	28.645	Not Av...	5.825	1,065	7.5	4.7	Not Av...	Not Av...	94.74	Not Av...
2004	363,374	32.182	31.535	Not Av...	6.089	878	7.2	4.6	Not Av...	Not Av...	97.61	Not Av...
2003	343,528	30.979	30.345	Not Av...	6.679	859	7.0	4.5	Not Av...	Not Av...	94.76	Not Av...
2002	326,546	30.432	29.790	Not Av...	7.504	889	6.9	4.3	Not Av...	Not Av...	92.58	Not Av...
2001	315,640	27.955	27.299	Not Av...	7.734	939	6.9	4.5	Not Av...	Not Av...	93.18	Not Av...
2000	306,184	25.814	25.154	Not Av...	4.389	1,315	6.8	4.2	Not Av...	Not Av...	96.12	Not Av...
1999	303,563	29.491	28.840	Not Av...	4.956	1,016	6.7	4.1	Not Av...	Not Av...	98.23	Not Av...

Source Data

Rank

Cited Journal Data

Citing Journal Data

Box Plot

期刊細部呈現

	Combined		Other	
Number in JCR Year 2014 (A)	828	34	862	1,705
Number of References (B)	34,631	3,697	38,328	6,441
Ratio (B/A)	41.8	108.7	44.5	3.8

期刊全年度各項指標

點選其中Graph超連結可參考其圖表繪製

Key Indicators													
Year ▼	Total Cites Graph	Journal Impact Factor Graph	Impact Factor Without Journal Self Cites Graph	5 Year Impact Factor Graph	Immediacy Index Graph	Citable Items Graph	Cited Half-Life Graph	Citing Half-Life Graph	Eigenfactor Score Graph	Article Influence Score Graph	% Articles in Citable Items Graph	Normalized Eigenfactor Graph	Average JIF Percentile Graph
2017	710,...	41.577	41.015	44.959	9.700	836	10.8	6.0	1.35...	22.537	95.93	158....	99.219
2016	671,...	40.137	39.533	43.769	9.129	879	>10.0	6.0	1.43...	22.987	95.90	164....	99.219
2015	627,...	38.138	37.546	41.458	9.518	897	>10.0	5.8	1.44...	22.215	94.87	164....	99.206
2014	617,...	41.456	40.821	41.296	9.585	862	>10.0	5.6	1.49...	21.960	96.06	167....	99.123
2013	590,...	42.351	41.650	40.783	8.457	857	9.8	5.4	1.60...	22.184	96.73	176....	99.091
2012	554,...	38.597	37.956	38.159	9.243	869	9.6	5.2	1.56...	20.801	96.09	Not ...	99.107
2011	526,...	36.280	35.707	36.235	9.690	841	9.4	5.1	1.65...	20.373	95.60	Not ...	99.107
2010	511,2...	36.104	35.527	35.248	8.792	862	9.1	5.2	1.73...	19.306	95.71	Not ...	99.153
2009	483,...	34.480	33.855	32.906	8.209	866	8.9	5.1	1.74...	18.062	92.38	Not ...	99.000
2008	443,...	31.434	30.864	31.210	8.194	899	8.5	4.9	1.76...	17.279	94.66	Not ...	98.810
2007	417,...	28.751	28.263	30.616	7.385	841	8.0	4.8	1.83...	16.996	93.70	Not ...	99.000
2006	390,...	26.681	26.060	Not ...	6.789	962	7.8	4.6	Not ...	Not ...	94.07	Not ...	97.000
2005	372,...	29.273	28.645	Not ...	5.825	1,065	7.5	4.7	Not ...	Not ...	94.74	Not ...	96.875
2004	363,...	32.182	31.535	Not ...	6.089	878	7.2	4.6	Not ...	Not ...	97.61	Not ...	98.889
2003	343,...	30.979	30.345	Not ...	6.679	859	7.0	4.5	Not ...	Not ...	94.76	Not ...	98.913
2002	326,...	30.432	29.790	Not ...	7.504	889	6.9	4.3	Not ...	Not ...	92.58	Not ...	98.958

點選其中附超連結數字可參考其運算式

期刊細部資料

Source Data

Rank

Cited Journal Data

Citing Journal Data

Box Plot

Journal Relationships

JCR Impact Factor

JCR Year ▼	CHEMISTRY, PHYSICAL			MATERIALS SCIENCE, MULTIDISCIPLINARY			PHYS
	Rank	Quartile	JIF Percentile	Rank	Quartile	JIF Percentile	F
2017	1/146	Q1	99.658	3/285	Q1	99.123	
2016	1/146	Q1	99.658	1/275	Q1	99.818	
2015	1/144	Q1	99.653	1/271	Q1	99.815	
2014	1/139	Q1	99.640	1/260	Q1	99.808	
2013	1/136	Q1	99.632	1/251	Q1	99.801	
2012	1/135	Q1	99.630	1/241	Q1	99.793	
2011	1/134	Q1	99.627	1/232	Q1	99.784	
2010	1/127	Q1	99.606	2/225	Q1	99.333	
2009	1/121	Q1	99.587	1/214	Q1	99.766	
2008	1/113	Q1	99.558	1/192	Q1	99.740	
2007	1/111	Q1	99.550	2/190	Q1	99.211	
2006	1/108	Q1	99.537	1/176	Q1	99.716	
2005	2/111	Q1	98.649	1/178	Q1	99.719	
2004	2/108	Q1	98.611	2/177	Q1	99.153	
2003	NA	undefined		2/177	Q1	99.153	

點選其中Rank可
查看期刊於各領域
排名

期刊各年數據來源與期刊互動關係

Source Data 與 Box plot 兩欄可跳轉至各收錄年份紀錄查看數據

Source data Box plot Rank Cited Journal Data Citing Journal Data Journal Relationships

Year: 2019▼

Journal source data 2019



	Articles	Reviews	Combined(C)	Other(O)	Percentage(C/(C+O))
Number in JCR Year 2019 (A)	277	51	328	1,134	22%
Number of References (B)	8,119	3,829	11,948	5,073	70%
Ratio (B/A)	29.3	75.1	36.4	4.5	

Impact Factor 影響指數

影響指數

該期刊於早2年所出版的文獻數，
在某一特定年份中被其它文章引用的平均數

比較相同研究領域中，
期刊相對影響程度

$$\text{JIF} = \frac{\text{Citations in 2019 to items published in 2017 (25,326) + 2018 (23,079)}}{\text{Number of citable items in 2017 (327) + 2018 (321)}} = \frac{48,405}{648}$$

【該期刊早2年被收錄於JCR資料庫的文獻在該年被引用次數總和】

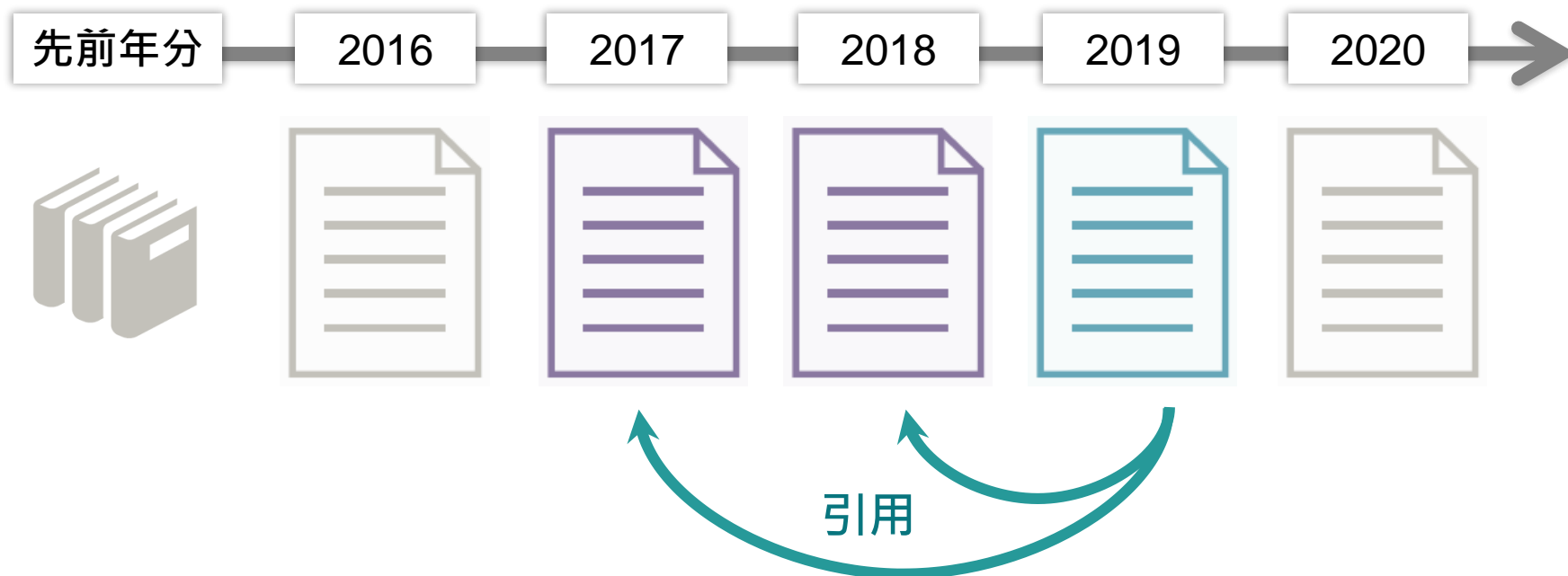
【該期刊早2年所有可被引用文獻總數】

期刊影響因子反映期刊整體表現

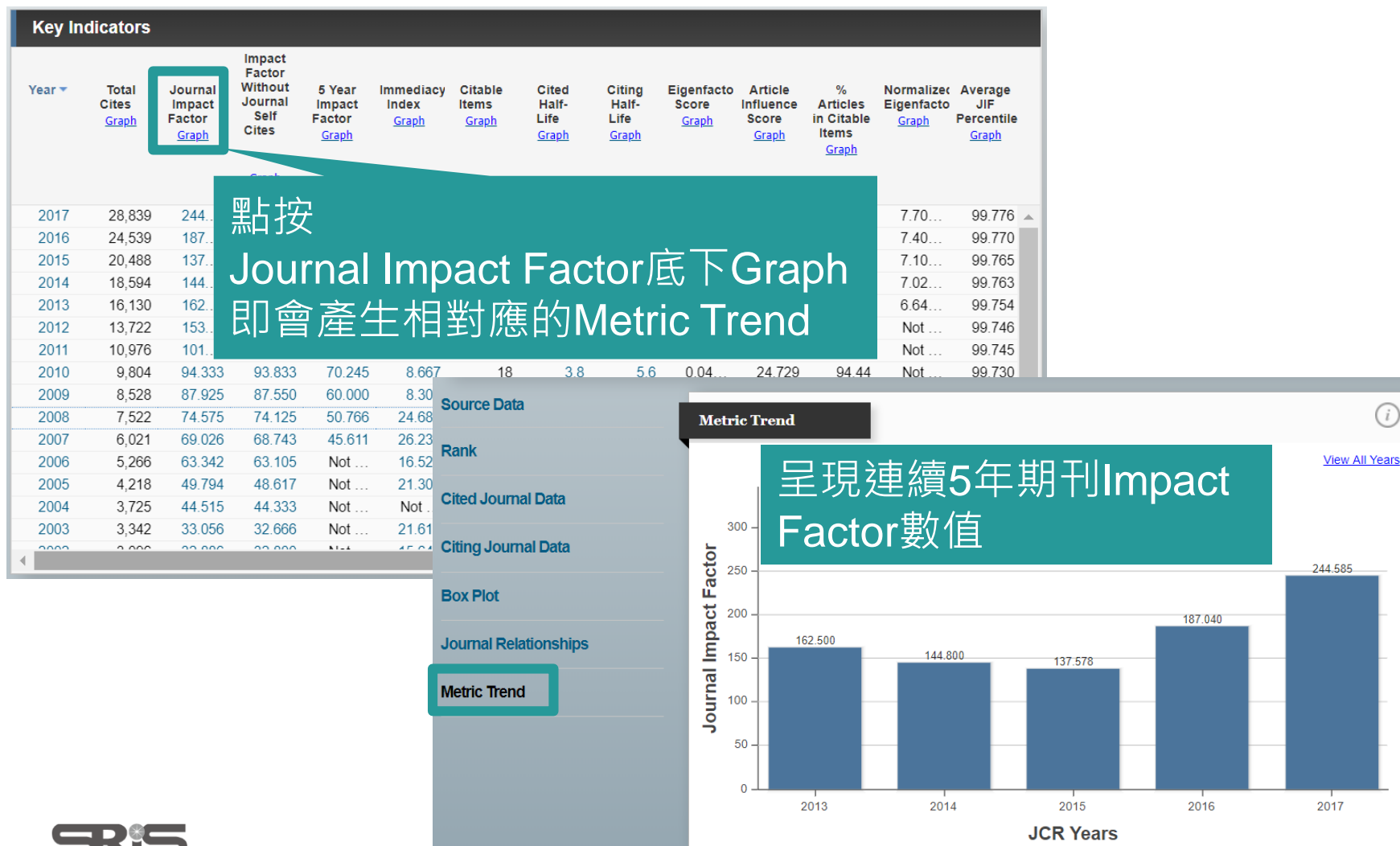
2019 Impact Factor

期刊在2017-2018年的發表文章在2019年的總被引用次數
除以

2017-2018年發表文章總數



Impact Factor 影響指數趨勢圖

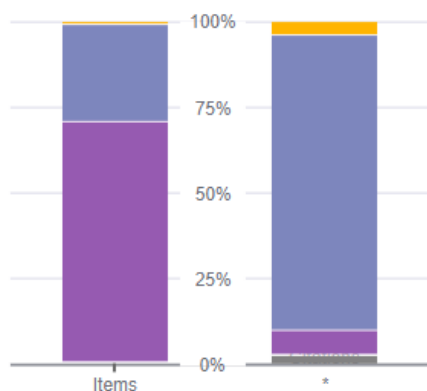


Open Access data

Journal profile [2017 - 2019]



Open Access (OA)



	Items	Citations*
Gold OA Citable	61	2,809
Subscription and Free to Read Citable	2,584	72,615
Total Citable	2,645	75,424
% Citable Open Access	2.31%	3.72%
Other	6,505	6,044
Unlinked	n/a	1,798

* Citations in 2019 to items published in [2017 - 2019]

採計JCR年度加往前推2年的資料

Gold

期刊中提供開放存取的可被引文章的比例

Subscription

期刊中提供付費訂閱者觀看可被引文章比例

Other

期刊中提供付費訂閱觀看的其他文章比例

Unlinked

期刊中資訊不足但仍計算引用的文章比例

了解OA文章對期刊內容和引文的相對貢獻度



期刊瀏覽&篩選

InCites JCR期刊瀏覽&篩選

InCites Journal Citation Reports

Clarivate
Analytics

Welcome to Journal Citation Reports

Search a journal title or select an option to get started

Enter a journal name

Master Search



**Browse by
Journal**



**Browse by
Category**



**Custom
Reports**

依照期刊
名稱瀏覽

期刊瀏覽

A區提供以下功能：

- 1.期刊查詢
 - 2.期刊比較
 - 3.刊名變更瀏覽
 - 4.選擇特定期刊比較
 - 5.選擇特定學科領域比較
 - 6.年度資料篩選
 - 7.Quartile比較
 - 8.選擇特定出版社比較
 - 9.輸入特定國家/地域比較
 - 10.JIF 指數&百分比篩選
- ※上述功能均可單一或搭配進行查詢

B區提供以下功能：

- 1.勾選特定期刊進行比較
- 2.客製化指標設定
(需註冊個人化帳號)

Go to Journal Profile

Master Search

Compare Journals

View Title Changes

Select Journals

Select Categories

Select JCR Year

2017

Select Edition

☒ SCIE ☒ SSCI

Open Access

☐ Open Access

Category Schema

Web of Science

JIF Quartile

Select Publisher

Select Country/Region

Impact Factor Range

to

Average JIF Percentile Range

to

Clear

Submit

A區

Journals By Rank

Categories By Rank

Journal Titles Ranked by Impact Factor

Compare Selected Journals

Add Journals to New or Existing List

Customize Indicators

		Full Journal Title	JCR Abbreviated Title	Journal Impact Factor ▼	5 Year Impact Factor
<input type="checkbox"/>	1	CA-A CANCER JOURNAL FOR CLINICIANS	CA-CANCER J CLIN	244.585	161.803
<input type="checkbox"/>	2	NEW ENGLAND JOURNAL OF MEDICINE	NEW ENGL J MED	79.258	67.512
<input type="checkbox"/>	3	LANCET	LANCET	53.254	52.665
<input type="checkbox"/>	4	CHEMICAL REVIEWS	CHEM REV	52.613	55.198
<input type="checkbox"/>	5	Nature Reviews Materials	NAT REV MATER	51.941	51.941
<input type="checkbox"/>	6	NATURE REVIEWS DRUG DISCOVERY	NAT REV DRUG DISCOV	50.167	54.490
<input type="checkbox"/>	7	JAMA-JOURNAL OF THE AMERICAN MEDICAL ASSOCIATION	JAMA-J AM MED ASSOC	47.661	42.464
<input type="checkbox"/>	8	Nature Energy	NAT ENERGY	46.859	46.870
<input type="checkbox"/>	9	NATURE REVIEWS CANCER	NAT REV CANCER	42.784	50.293
<input type="checkbox"/>	10	NATURE REVIEWS IMMUNOLOGY	NAT REV IMMUNOL	41.982	46.507
<input type="checkbox"/>	11	NATURE	NATURE	41.577	44.958
<input type="checkbox"/>	12	NATURE REVIEWS	NAT REV CANCER	41.155	44.618

B區

A區-刊名變更瀏覽

Go to Journal Profile

Master Search

Compare Journals

View Title Changes

Select Journals

Select Categories

Select JCR Year

2017

Select Edition

☒ SCIE ☒ SSCI

Open Access

☐ Open Access

Category Schema

Web of Science

Journals By Rank

Journal Titles Ranked by Impact Factor

Compare Selected Journals Add Journals to New or Existing List Customize Indicators

Title Changes

查看2017年JCR所收錄期刊之刊名變更表

ABDOM IMAGING	changed to	ABDOM RADIOL	2016
ABDOM RADIOL	changed from	ABDOM IMAGING	2016
ACM T INFORM SYST SE	changed to	ACM T PRIV SECUR	2016
ACM T PRIV SECUR	changed from	ACM T INFORM SYST SE	2016
ACTA BOT GALICA	changed to	BOT LETT	2017
ACTA PHYSIOL HUNG	changed to	PHYSIOL INT	2016
AGE	changed to	GEROSCIENCE	2017
ANN AM ASSOC GEOGR	changed from	ANN ASSOC AM GEOGR	2016
ANN ASSOC AM GEOGR	changed to	ANN AM ASSOC GEOGR	2016
ANN OCCUP HYG	changed to	ANN WORK EXPOS HEAL	2017
ANN WORK EXPOS HEAL	changed from	ANN OCCUP HYG	2017
APPL BIOL CHEM	changed from	J KOREAN SOC APPL BI	2016

<input type="checkbox"/>	8	Nature Energy	NAT ENERGY	46.859	45.880
<input type="checkbox"/>	9	NATURE REVIEWS CANCER	NAT REV CANCER	42.784	42.234
<input type="checkbox"/>	10	NATURE REVIEWS IMMUNOLOGY	NAT REV IMMUNOL	41.982	41.643
<input type="checkbox"/>	11	NATURE	NATURE	41.577	41.016

A區-刊名變更瀏覽

※刊名變更說明：

以A、B為期刊名稱，其表義說明如下：

A Change to B

A刊名改為B刊名

A Change from B

A刊名原為B刊名

A Merged from B

A刊合併自B刊

A Merged into B

A刊合併入B刊

A Split from B

A刊分刊自B刊

A Split into B

A刊分刊入B刊

A區-選擇特定期刊比較

- A區選取刊別並Submit後，由B區呈現輸入比較的3本期刊其各自詳細資訊

Go to Journal Profile

Master Search

Compare Journals

View Title Changes

Select Journals

Search Journals

NATURE

Science Advances

Nursing Inquiry

Journals By Rank

Categories By Rank

Journal Titles Ranked by Impact Factor

Compare Selected Journals

Add Journals to New or Existing List

Customize Indicators

Select All		Full Journal Title	JCR Abbreviated Title	Journal Impact Factor	Impact Factor without Journal Self Cites
<input type="checkbox"/>	1	NATURE	NATURE	41.577	41.016
<input type="checkbox"/>	2	Science Advances	SCI ADV	11.511	11.335
<input type="checkbox"/>	3	Nursing Inquiry	NURS INQ	1.159	1.043
<input type="checkbox"/>	3	Nursing Inquiry	NURS INQ	1.159	1.043

A區-選擇特定學科領域比較

由該區呈現所選擇欲比較該兩學科
總計39本期刊之間詳細資訊

勾選
Microscopy微生物學
(10)
Mycology真菌學(29)
Submit後進行比較

Select Categories

- ☐ MICROBIOLOGY
- ☒ MICROSCOPY
- ☐ MINERALOGY
- ☐ MINING & MINERAL PROCESSING
- ☐ MULTIDISCIPLINARY SCIENCES
- ☒ MYCOLOGY
- ☐ NANOSCIENCE & NANOTECHNOLOGY

Journals By Rank
Categories

Journal Titles Ranked by Impact Factor

Compare Selected Journals		Add Journals to New or Existing List		Customize Indicators	
		Full Journal Title	JCR Abbreviated Title	Journal Impact Factor	5 Year Impact Factor
<input type="checkbox"/>	1	CA-A CANCER JOURNAL FOR CLINICIANS	CA-CANCER J CLIN	244.585	161.803
<input type="checkbox"/>	2	NEW ENGLAND JOURNAL OF MEDICINE	NEW ENGL J MED	79.258	67.512
<input type="checkbox"/>	3	LANCET	LANCET	53.254	52.665
<input type="checkbox"/>	4	CHEMICAL REVIEWS	CHEM REV	52.613	55.198
<input type="checkbox"/>	5	Nature Reviews Materials	NAT REV MATER	51.941	51.941
<input type="checkbox"/>	6	NATURE REVIEWS DRUG DISCOVERY	NAT REV DRUG DISCOV	50.167	54.490
<input type="checkbox"/>	7	JAMA-JOURNAL OF THE AMERICAN MEDICAL ASSOCIATION	JAMA-J AM MED ASSOC	47.661	42.464
<input type="checkbox"/>	8	Nature Energy	NAT ENERGY	46.859	46.870
<input type="checkbox"/>	9	NATURE REVIEWS CANCER	NAT REV CANCER	42.784	50.293
<input type="checkbox"/>	10	NATURE REVIEWS IMMUNOLOGY	NAT REV IMMUNOL	41.982	46.507
<input type="checkbox"/>	11	NATURE	NATURE	41.577	44.958

A區-JIF Range篩選

Select JCR Year
2017

Select Edition
☒ SCIE ☒ SSCI

Open Access
☐ Open Access

Category Schema
Web of Science

JIF Quartile

Select Publisher

Select Country/Region

Impact Factor Range
to

Average JIF Percentile Range
90 to 100

Clear Submit

<input type="checkbox"/>	25	CELL	CELL	31.398	33.796
<input type="checkbox"/>	26	ADVANCES IN PHYSICS	ADV PHYS	30.917	25.690
<input type="checkbox"/>	27	Energy & Environmental Science	ENERG ENVIRON SCI	30.067	28.924
<input type="checkbox"/>	28	World Psychiatry	WORLD PSYCHIATRY	30.000	23.265
<input type="checkbox"/>	28	World Psychiatry	WORLD PSYCHIATRY	30.000	23.265
<input type="checkbox"/>	30	LANCET NEUROLOGY	LANCET NEUROL	27.138	28.048
<input type="checkbox"/>	31	NATURE GENETICS	NAT GENET	27.125	31.154
<input type="checkbox"/>	32	NATURE METHODS	NAT METHODS	26.919	41.934

- 透過Impact Factor Range可透過0-10篩選出或是過濾掉JIF較低的期刊
- 透過Average JIF Percentile Range可篩選出特定百分比排名的期刊，例：90 to 100，為篩選出前百分之十的期刊清單

B區-指標客製化設定 (Customize Indicators)

登入個人帳號後，可自行設定欲於該區瀏覽的指標

Customize Indicators

設定完按 Save 即可

Save

Go to Journal Profile

Master Search

Compare Journals

View Title Changes

Select Journals

Select Categories

Select JCR Year

2017

Select Edition

☒ SCIE ☒ SSCI

Open Access

☐ Open Access

Category Schema

Journals By Rank

Categories

Journal Titles Ranked by Impact Factor

Compare Selected Journals

Add Journals to New or Existing List

Customize Indicators

	Full Journal Title	JCR Abbreviated Title	Journal Impact Factor	5 Year Impact Factor
<input type="checkbox"/>	1	CA A CANCER JOURNAL	244.585	161.803
<input type="checkbox"/>	2	NEOPLASIA		
<input type="checkbox"/>	3	LA		
<input type="checkbox"/>	4	CH		
<input type="checkbox"/>	5	Na		
<input type="checkbox"/>	6	NA		
<input type="checkbox"/>	7	JA		
<input type="checkbox"/>	8	Na		
<input type="checkbox"/>	9	NA		
<input type="checkbox"/>	10	NATURE REVIEWS IMMUNOLOGY	41.982	46.507

☒ JCR Abbreviated Title

☐ Total Cites

☒ Journal Impact Factor

☐ Impact Factor without Journal Self Cites

☒ 5 Year Impact Factor

☐ Immediacy Index

☐ Citable Items

☐ Normalized Eigenfactor

☐ Cited Half-Life

☐ Citing Half-Life

☐ Eigenfactor Score

☐ Article Influence Score

☐ ISSN

☐ % Articles in Citable Items

☐ Average JIF Percentile

利用EndNote Online 比對建議投稿期刊

利用InCites JCR註冊個人化帳號

Web of Science InCites Journal Citation Reports Essential Science Indicators EndNote Publons Sign In Help English

InCites Journal Citation Reports

Welcome to Journal Citation Reports

Search a journal title or select an option to get started

Enter a journal name

Master Search

Browse by Journal

Browse by Category

User Registration

To start the registration process, please provide your email address.

Email Address

max@sydt.com.tw

Retype Email Address

max@sydt.com.tw

Continue Cancel

輸入個人常用Email

User Registration

Email Address

max@demo.sydt.com.tw

*First Name

*Last Name

Middle Initial

(optional)

*New Password

*Retype Password

*Primary Role

*Subject Area

*Opt In/Opt Out

- ☐ Receive training materials, notifications, announcements, and other materials by e-mail.
- ☒ Do not receive training materials, notifications, announcements, and other materials by e-mail.

Continue

Cancel

設定密碼注意事項：

8個以上的字元

必須至少一個數字

必須至少一個英文字母

必須至少一個特殊符號

(例如：% & { } [] @ # \$ 等等)

Password must be at least 8 characters and contain

- at least one numeral: 0-9

- at least one alpha character

- at least one symbol: ! @ # \$ % ^ * () ~ { } [] | & _

Example: 1sun%moon

InCites Journal Citation Reports



Welcome to Journal Citation Reports

Search a journal title or select an option to get started

Sign in to continue with EndNote

Email address

max@sydt.com.tw

Password

[Forgot password?](#)

Sign in

[Sign in via your Institution / Shibboleth login](#)

OR



Sign in with Facebook



Sign in with LinkedIn

快速檢索

於 我的所有參考文獻 ▼

檢索

我的參考文獻

我的所有參考文獻 (0)

[未歸檔] (0)

快速清單 (0)

資源回收筒 (0)

▼ 我的群組

 深入瞭解 ResearcherID

開始使用



尋找

檢索線上資料庫或匯入現有合輯，以收集參考文獻。

- 檢索線上資料庫
- 手動建立參考文獻
- 匯入參考文獻
- **全新推出！** 找出您可能的最佳期刊



儲存與共用

以任何您所適用的方式組織並群組參考文獻。然後與同事共用您的群組。

- 建立新群組
- 共用群組
- 尋找重複的參考文獻



建立

在您寫作時，使用我們的外掛程式格式化書目並引用參考文獻。

- Cite While You Write™ 外掛程式
- 建立已設定格式的書目
- 設定文件格式

為您的稿件尋找最佳適配期刊 Web of Science™ 技術提供

輸入稿件詳細資料：

*標題：

The variation of mitochondrial NADH dehydrogenase subunit 4 (mtND4) and molecular dynamics simulation of SNPs among Iranian women with breast cancer

*摘要：

Breast cancer is the second cause of death among women all around the world. One out of every eight women is diagnosed with breast cancer in Iran. There are many reasons for cancer, one of which is the mutations in the mitochondrial genome observed in most breast cancer studies. However, the aim of this study is to evaluate the genetic region of NADH

*必要的

參考文獻：

-cancer

包含參考文獻讓我們可以比對更多與稿件相關的資料點

填入標題、摘要等資訊後，
點選尋找期刊

尋找期刊 >

為您的稿件尋找最佳適配期刊 Web of Science™ 技術提供

10 期刊比對

[< 編輯稿件資料](#) [全部展開](#) | [全部收合](#)

比對分數▼	JCR Impact Factor 今年 5 年	期刊	類似文獻
<div><div></div></div>	3.687 2017 3.878 5 年	INTERNATIONAL JOURNAL OF MOLECULAR SCIENCES	0
<div><div>關鍵字排行榜</div><div><div>molecular dynamics</div><div>molecular dynamics</div><div>mulation</div><div>mitochondrial genome</div></div></div> <div><div>JCR 類別</div><div><div>BIOCHEMISTRY & MOLECULAR BIOLOGY</div><div>CHEMISTRY, MULTIDISCIPLINARY</div></div><div><div>領域排名</div><div><div>90/292</div><div>52/171</div></div><div><div>領域分級</div><div><div>Q2</div><div>Q2</div></div></div></div><div><div>出版者:</div><div>ST ALBAN-ANLAGE 66,CH-4052 BASEL,SWITZERLAND</div><div>ISSN: 1422-0067</div><div>eISSN: 1422-0067</div></div></div>			
<div><div></div></div>	1.889 2017 1.707 5 年	MOLECULAR BIOLOGY REPORTS	0
<div><div></div></div>	2.409 2017 2.37 5 年	EUROPE	
<div><div></div></div>	1.772 2017 1.717 5 年	BREAST	
<div><div></div></div>	2.498 2017 2.217 5 年	GENE	0
<div><div></div></div>	5.168 2016 5.312 5 年	ONCOTARGET	0

您覺得這實用嗎?
☒ 是 ☐ 否

提交 >>
期刊資訊 >>

您覺得這實用嗎?
☒ 是 ☐ 否

提交 >>
期刊資訊 >>

您覺得這實用嗎?
☒ 是 ☐ 否

提交 >>
期刊資訊 >>

您覺得這實用嗎?
☒ 是 ☐ 否

提交 >>
期刊資訊 >>

您覺得這實用嗎?
☒ 是 ☐ 否

提交 >>
期刊資訊 >>

查看比對結果、關鍵字以及期刊排名

International Journal of
Molecular Sciences

Title / Keyword

Journal

IJMS

Author / Affiliation

Article Type

all

Advanced

Search

IMPACT
FACTOR
3.687

Journal Menu

- IJMS Home
- Aims & Scope
- Editorial Board
- Instructions for Authors
- Special Issues
- Sections & Collections
- Article Processing Charge
- Indexing & Abstracting
- Most Cited & Viewed
- Journal Statistics
- Journal History
- Journal Awards
- Society Collaborations
- Editorial Office



E-Mail Alert

Add your e-mail address to receive
forthcoming issues of this journal:

E-Mail

Subscribe

Journal Browser

 volume issue Go

- Forthcoming issue
- Current issue
- Vol. 19 (2018)

International Journal of Molecular Sciences — Open Access Journal

International Journal of Molecular Sciences (ISSN 1422-0067; CODEN: IJMCFK; ISSN 1661-6596 for printed edition) is an international peer-reviewed open access journal providing an advanced forum for biochemistry, molecular and cell biology, and molecular biophysics, and is published monthly online by MDPI. The Australian Society of Plant Scientists (ASPS) and Epigenetics Society are affiliated with *IJMS* and their members receive a discount on the article processing charges.

- **Open Access** free for readers, with article processing charges (APC) paid by authors or their institutions.
- **High visibility:** indexed by the **Science Citation Index Expanded** (Web of Science), **MEDLINE** (PubMed) and other databases.
- **Rapid publication:** manuscripts are peer-reviewed and a first decision provided to authors approximately 18 days after submission; acceptance to publication is undertaken in 5.6 days (median values for papers published in the first six months of 2018).
- **Recognition of Reviewers:** reviewers who provide timely, thorough peer-review reports receive vouchers entitling them to a discount on the APC of their next publication in any MDPI journal, in appreciation of the work done.
- **Testimonials:** See what our authors say about the *IJMS*.

Impact Factor: 3.687 (2017) ; 5-Year Impact Factor: 3.878 (2017)

Full Imprint Information | Download Journal Flyer

Submit to *IJMS*Review for *IJMS*

Latest Articles

Open Access Article

δ-Tocotrienol, Isolated from Rice Bran, Exerts an Anti-Inflammatory Effect via MAPKs and PPARs Signaling Pathways in Lipopolysaccharide-Stimulated Macrophages

by Junjun Shen, Tao Yang, Youzhi Xu, Yi Luo, Xinyue Zhong, Limin Shi, Tao Hu, Tianyi Guo, Ying Nie, Feijun Luo and Qinlu Lin

為您的稿件尋找最佳適配期刊 Web of Science™ 技術提供

10 期刊比對

< 編輯稿件資料

全部展開 | 全部收合

比對分數

JCR Impact Factor

今年 | 5 年

期刊

類似文獻

3.687
2017

3.878
5 年

INTERNATIONAL JOURNAL OF MOLECULAR SCIENCES

0

您覺得這實用嗎？

✓ 是

✗ 否

提交 >>

期刊資訊 >>

關鍵字排行榜

molecular dynamics

molecular dynamics

mulation

mitochondrial genome

JCR 類別

領域排名

領域分級

BIOCHEMISTRY & MOLECULAR BIOLOGY

90/292

Q2

CHEMISTRY, MULTIDISCIPLINARY

52/171

Q2

出版者:

ST ALBAN-ANLAGE 66,CH-4052 BASEL,SWITZERLAND

ISSN: 1422-0067

eISSN: 1422-0067

1.889
2017

1.707
5 年

MOLECULAR BIOLOGY REPORTS

0

您覺得這實用嗎？

✓ 是

✗ 否

提交 >>

期刊資訊 >>

2.409
2017

2.37
5 年

EUROPEAN JOURNAL OF CANCER CARE

0

您覺得這實用嗎？

✓ 是

✗ 否

提交 >>

期刊資訊 >>

1.772
2017

1.717
5 年

BREAST CANCER

0

您覺得這實用嗎？

✓ 是

✗ 否

提交 >>

期刊資訊 >>

2.498
2017

2.217
5 年

GENE

0

您覺得這實用嗎？

✓ 是

✗ 否

提交 >>

期刊資訊 >>

5.168
2016

5.312
5 年

ONCOTARGET

0

您覺得這實用嗎？

✓ 是

✗ 否

提交 >>

MDPI Submission System Login

Login

E-Mail address

Password

[Forgot your password?](#)[Not registered yet? Register now.](#)[Login with your ORCID iD](#)[Login](#)

Your benefits of registering with mdpi.com:

As a registered user you can:

- submit and track the progress of your manuscripts online
- subscribe to receive free table of contents for your favorite journals
- manage your e-mail alerts and alert frequency
- save and manage your search queries
- receive new publications matching your search queries

Registration takes 30 seconds. [Register now.](#)

MDPI Books
Publishing Open Access Books & Series

sciforum

Preprints

Scilit



Go to Journal Profile

Master Search

Compare Journals

View Title Changes

Select Journals

Search Journals

INTERNATIONAL JOURNAL OF MOLECULAR SCIENCES

MOLECULAR BIOLOGY REPORTS

EUROPEAN JOURNAL OF CANCER CARE

Breast Cancer

GENE

Oncotarget

Select Categories

Journals By Rank

Categories By Rank

Journal Titles Ranked by Impact Factor

Compare Selected Journals


Add Journals to New or Existing List

Customize Indicators

Select All		Full Journal Title	Journal Impact Factor	Immediacy Index	Citable Items	Cited Half-Life
<input type="checkbox"/>	1	INTERNATIONAL JOURNAL OF MOLECULAR SCIENCES	3.687	0.656	2,727	3.5
<input type="checkbox"/>	2	GENE	2.498	0.604	571	>10.0
<input type="checkbox"/>	3	EUROPEAN JOURNAL OF CANCER CARE	2.409	0.947	208	6.2
<input type="checkbox"/>	3	EUROPEAN JOURNAL OF CANCER CARE	2.409	0.947	208	6.2
<input type="checkbox"/>	5	MOLECULAR BIOLOGY REPORTS	1.889	0.340	50	5.3
<input type="checkbox"/>	6	Breast Cancer	1.772	1.065	93	5.2

進入InCites JCR將比對的期刊清單加入Select Journals 進行比對

所以，知道JIF
就夠了嗎？



利用各項指標的排序 評估合適的投稿期刊

期刊各項指標說明

- **Total Cites** 總引用次數：標明該期刊被其它收錄期刊引用總次數。
- **Journal Impact Factor** 期刊影響指數：用該期刊前兩年發表論文在當年度被引用的次數，除以該期刊前兩年發表論文的總數所得到的值。可用來評估**同一研究領域不同期刊的相對重要性**。
- **Impact Factor Without Journal Self Cites** 扣除期刊自我引用期刊影響指數
- **5-Year Impact Factor** 五年影響指數：該指數較能看出**社會科學領域**期刊其期刊影響力 (需經過較久的時間引用才會達到高峰)
- **Immediacy Index** 立即指數：利用某一年中發表的文章在當年度被引用次數除以同年所發表文章的總數所得到的指數。用於評估特定期刊在當年度被引用的速度

期刊各項指標說明

- **Citable Items** 該期刊可被引用的文章數量：包含期刊內研究型文章(Article)、評論(Review)及(Proceedings paper)會議論文，不含社論、通訊、新聞及會議摘要。
- **Cited Half-Life** 被引用半衰期：指期刊達到50%被引用率所需要的時間。該數值有助於圖書館確定期刊的館藏和存檔的策略。
- **Eigenfactor Score** 特徵係數：可了解特定期刊在學術引用社群的總影響力，利用期刊引用網絡(Citation Network)找出評估較具權威性的期刊。
- **Article Influence Score**：可提供該期刊平均每篇文章的影響力
- **% Articles in Citable Items**：被引用的文章數量百分比
- **Normalized Eigenfactor**：這個改善的計算是由華盛頓大學(University of Washington)的 Eigenfactor 團隊所發展的，提供更明確的指數計算。例如，如果一期刊的Normalized Eigenfactor 是2，則該刊為同領域其它期刊影響力的兩倍

指標客製化設定 (Customize Indicators)

登入個人帳號後，
可自行設定欲於該區瀏覽的指標

建議參考指標：
影響指數JIF
立即指數Immediacy Index
該期刊可被引用的文章數量
Citable Items
被引用半衰期Cited Half-Life

Go to Journal Profile

Master Search

Journals By Rank

Journal Titles Ranked by Impact Factor

Add Journals to New or Existing List

Customize Indicators

Customize Indicators

Select JCR Year

2017

Select Edition

☒ SCIE ☒ SSCI

Open Access

☐ Open Access

Category Schema

☐ JCR Abbreviated Title

☐ Total Cites

☒ Journal Impact Factor

☐ Impact Factor without Journal Self Cites

☒ 5 Year Impact Factor

☐ Immediacy Index

☐ Citable Items

☐ Normalized Eigenfactor

☐ Cited Half-Life

☐ Citing Half-Life

☐ Eigenfactor Score

☐ Article Influence Score

☐ ISSN

☐ % Articles in Citable Items

☐ Average JIF Percentile

Save

設定完按
Save即可



投稿 **SCIE / SSCI** 愛注意

掠奪性期刊的崛起

- 學術經費，支持研究
 - ➔ 產生論文，付費發表
 - ➔ 付費取用
 - ➔ 學術阻礙，NO Access
- Open Access（開放近用）期刊盛行
- 出版社仍需收取維護、保存、編輯等成本費用
- 架設網站的成本下降。不肖業者發現有利可圖！
（假的英文版、假的電子版、拼字遊戲...）



Journal of Neonatal and Pediatric Medicine

Open Access

Search..

search

ISSN: 2572-4983

Home

Editorial Panel ▾

Instructions for Authors

Submit Manuscript

Articles in press

Current Issue

Past Issues ▾

Special Issues ▾

Metrics

Contact

OMICS International organises 3000+ Global Conferences series Events every year across USA, Europe & Asia. It provides publishing platform for scholarly research articles, books, and book reviews in various scientific, technological, and professional fields. OMICS International has published over 50000 eminent researchers and board members.

我們有JIF
快來投稿!!

Open Access Journals gaining more Readers and Citations

700 Journals and 15,000,000 Readers Each Journal is getting 25,000+ Readers

This Readership is 10 times more when compared to other Subscription Journals
(Source: Google Analytics)

Publication Policy Ethics

- Author Role
- Editor Role
- Reviewer Role
- Publisher Role

Useful Links

- › Aims and Scope
- › Article Processing Charges
- › Advertise With Us
- › Benefits of Publishing
- › Citations Report
- › Indexing and Archiving
- › NIH Funded Work
- › Peer Review Process
- › Most Viewed Articles
- › Track Your Paper
- › eBOOKS

Recommended Journals

› Journal of Pediatric Neurological

Editorial Board



Fuyong Jiao

Xian Jiao tong University
China



Selim Demir

GaziosmanpaÅa University
School of Medicine
Turkey



Misty Good

University of Pittsburgh
USA



Nada Sindicic Dessardo

University of Rijeka
Switzerland

View More >>

Submit Manuscript

Journal Impact Factor 0.8823

About the Journal

Journal of Neonatal and Pediatric Medicine (NNP) is a scholarly Open Access

Table of Contents

December 2017 | Volume 3, Issue 2

RSS Archive

Journal Highlights

› About the Journal

*2017 Journal Impact Factor was established by dividing the number of articles published in 2015 and 2016 with the number of times they are cited in 2017. 'X' is the number of articles published in 2015 and 2016, and 'Y' is the number of times these articles were cited in indexed journals during 2017 then, journal impact factor = Y/X

based on Google Scholar Citation Index database

Recently Published Articles

Lethal Acetaminophen Poisoning Related to Error Prescription: A Case Report
Mesrati Med Amine

Editorial Opinion for Volume 2 Issue 1: Back to Basics in Tough Times
Chantelle van Graan

Obstructive Sleep Apnea in Children: Why Screen?
Kulbir Singh Goraya*

Serum Leptin Level among School Children with Atopic Dermatitis
Saad Ahmed Mohamed, Tarek Alsayad, Ahmad El-Askary and Hany Abo Alwafa

Oral Health and Occlusion in Tunisian Preschool Children
Fethi Maatouk, Ines Ayadi, Fatma Masmoudi, Med Ali Chemli and Hichem Ghedira

其實是用 Google
Scholar的引用次數

ISSN:
Print: 1758-2008
Electronic: 1758-2016

Neuropsychiatry (London)



Welcome to the Neuropsychiatry (London)

Neuropsychiatry (London) is indexed in the quality indexing sites such as **Journal Citation Reports/Science Edition**, **Science Citation Index Expanded (SciSearch®)**, **Scopus**, **EMBASE/Excerpta Medica**, **EMCare** increasing visibility and discoverability.


h5-index: 13 h5-median: 22

Neuropsychiatry Journal intends to publish peer-reviewed articles addressing neuropsychiatric disorders in particular by increasing, integrating, and disseminating knowledge of researchers, clinicians, and educators in major subjects such as clinical neuropsychiatry, cognitive neuropsychiatry, neuroimaging, neuropsychology of mental illness, behavioral neurology, neuropsychology and the cognitive neurosciences. The journal features original articles, concisely written clinical and research reports, perspectives on emerging trends in the field, and classic pieces from the field's rich history.

It includes psychiatric difficulties and co-existing neurological conditions including: demyelinating diseases, encephalitis, movement disorders, neurodegenerative disorders, seizures, stroke, and traumatic brain injury. Such conditions may be associated with psychological or behavioral symptoms such as aggression, mania, anxiety, obsessions, compulsions, psychosis, depression and self-injurious behaviors.

Submit manuscript to the Editorial Office: <http://www.editorialmanager.com/openaccessjournals/default.aspx> (or) as an E-mail attachment psychiatry@openaccessjournals.com (or) Neuropsych@neurologyinsights.org

JCR裡的
高JIF值期刊



[Home](#)[Journal Profile](#)

Neuropsychiatry

ISSN: 1758-2008

FUTURE MEDICINE LTD

UNITEC HOUSE, 3RD FLOOR, 2 ALBERT PLACE, FINCHLEY CENTRAL, LONDON N3 1QB, ENGLAND
ENGLAND

Titles

ISO: Neuropsychiatry

JCR Abbrev: NEUROPSYCHIATRY-
LOND

Categories

NEUROSCIENCES - SCIE;
PSYCHIATRY - SCIE;

Languages

ENGLISH

6 Issues/Year;

近年JIF值暴增耶!
快投!

沒有 Immediacy Index
和 Citable Items...

Key Indicator													
Year ▼	Total Cites Graph	Journal Impact Factor Graph	Impact Factor Without Journal Self Cites Graph	5 Year Impact Factor Graph	Immediacy Index Graph	Citable Items Graph	ed f- Graph	Citing Half-Life Graph	Eigenfactor Score Graph	Article Influence Score Graph	% Articles in Citable Items Graph	Normalized Eigenfactor Graph	Average JIF Percentile Graph
2016	14	4.778	4.778	1.104	Not A...	0	3.6	Not ...	0.00...	0.381	Not ...	0.08...	83.419
2015	10	1.456	1.456	1.038	Not A...	0	2.8	Not ...	0.00...	0.341	Not ...	0.07...	23.266
2014	11	0.854	0.854	0.823	1.444	9	2.3	8.0	0.00...	0.259	44.44	0.05...	13.373
2013	7	0.615	0.602	0.613	0.521	48	t ...	6.4	0.00...	0.165	43.75	0.02...	10.104
2012	2	0.486	0.459	0.488	0.061	33	t ...	5.5	0.00...	0.138	39.39	Not ...	9.782

檢索

我的工具 ▾

檢索歷史

勾選的清單

結果數：280

(從Web of Science 核心合輯)

您已檢索：出版品名稱: (neuropsychiatry) ...更多

建立追蹤

限縮結果

在結果內檢索...

篩選結果：

☐ 開放取用 (25)

限縮

出版年份

- ☐ 2014 (15)
☐ 2013 (94)
☐ 2012 (83)
☐ 2011 (88)

更多選項/值...

限縮

Web of Science 領域

- ☐ NEUROSCIENCES (280)
☐ PSYCHIATRY (280)

更多選項/值...

排序依據：日期

被引用

第 1 頁，共 28 頁

WoS CC裡，文章只收錄
到2014年2月☐ 選取頁面

- ☐ 1. **Attention-deficit/hyperactivity disorder in adults: update on clinical presentation and care**

作者: Asherson, Philip; Manos, Iris; Huss, Michael

NEUROPSYCHIATRY 卷: 4 期: 1 頁碼: 109-128

SFX Demo OpenURL

出版者提供的全文

出版日期: FEB 2014

檢視摘要

建立引用文獻報告

分析結果

被引用次數: 9

(從Web of Science 核心合輯)

使用情況計數 ▾

- ☐ 2. **DSM-5 internet gaming disorder needs a unified approach to assessment**

作者: Griffiths, Mark D.; King, Daniel L.; Deme

NEUROPSYCHIATRY 卷: 4 期: 1 頁碼: 1-4

SFX Demo OpenURL

出版者提供的全文

出版日期: FEB 2014

Repository 的免費已出版文獻

被引用次數: 47

(從Web of Science 核心合輯)

使用情況計數 ▾

- ☐ 3. **Study suggests peer solicitation is of benefit to children with autism**

作者: Chamberlain, Dominic

NEUROPSYCHIATRY 卷: 4 期: 1 頁碼: 5-5

SFX Demo OpenURL

出版者提供的全文

出版日期: FEB 2014

被引用次數: 0

(從Web of Science 核心合輯)

使用情況計數 ▾

- ☐ 4. **Caught up in the net: student internet use shares symptoms of addiction**

作者: Chamberlain, Dominic

NEUROPSYCHIATRY 卷: 4 期: 1 頁碼: 6-7

SFX Demo OpenURL Link

出版日期: FEB 2014

被引用次數: 0

(從Web of Science 核心合輯)

使用情況計數 ▾

- ☐ 5. **Research shows genetic overlap between schizophrenia and cognitive ability**

作者: Telfer, Caroline

NEUROPSYCHIATRY 卷: 4 期: 1 頁碼: 6-7

SFX Demo OpenURL Link

出版日期: FEB 2014

被引用次數: 0

(從Web of Science 核心合輯)

使用情況計數 ▾

Oncotarget

ISSN: 1949-2553

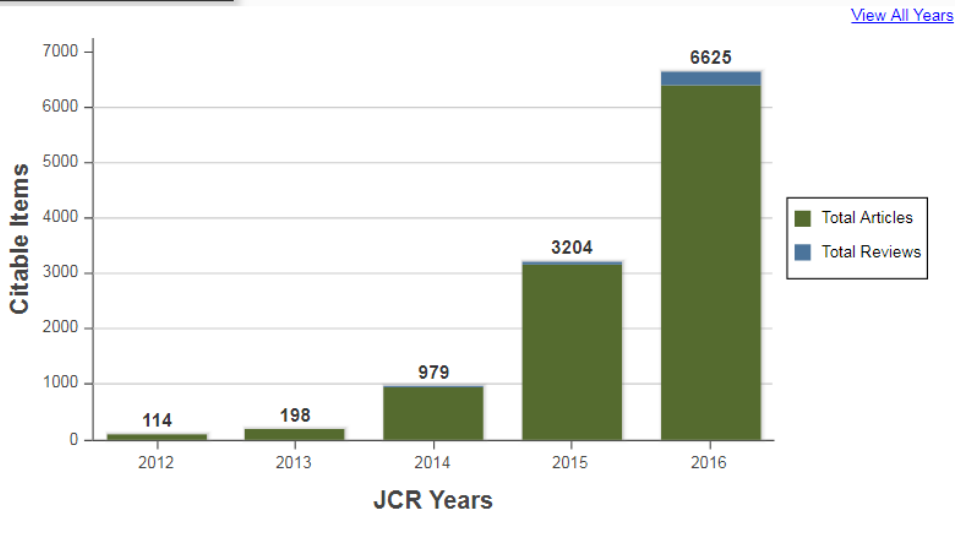
IMPACT JOURNALS LLC
6666 E QUAKER ST, STE 1, ORCHARD PARK, NY 14127
USA

Go to [Journal Page](#) to Ulrich's

高JIF值，且
維持的還不錯

Metric Trend

[View All Years](#)



Key Indicators

Year ▾	Total Cites Graph	Journal Impact Factor Graph	Impact Factor Without Journal Self Cites Graph	5 Year Impact Factor Graph	Immediacy Index Graph	Citable Items Graph	Cited Half-Life Graph	Citing Half-Life Graph	Eigenfactor Score Graph	Article Influence Graph	% Articles Citable Items Graph	Normalized Eigenfactor Graph	Average JIF Percentile Graph
2016	30,240	5.168	4.030	5.312	0.777	6,625	1.7	6.1	0.07...	1.180	96.38	9.02...	77.477
2015	10,450	5.008	3.757	5.415	0.714	3,204	1.6	5.9	0.03...	1.359	98.56	3.51...	80.303
2014	3,900	6.359	4.914	6.368	0.572	979	2.4	5.6	0.01...	1.724	97.45	1.60...	85.767
2013	2,210	6.627	5.742	6.402	0.616	198	2.2	5.3	0.01106	2.035	97.98	1.21...	86.612
2012	1,450	6.636	5.456	6.636	1.316	114	1.8	4.6	0.00...	1.894	90.35	Not ...	86.013
2011	490	4.784	3.837	4.784	1.099	121	1.3	4.8	0.00...	1.121	90.08	Not ...	75.591

Citable Items
暴增

